¹COTA

COTA Service

Community Update November 2, 2020

COTA Service - through COVID and now



Date Implemented	Percentage of pre-COVID service hours (avg. 3,500)
3/17/2020	99.26%
3/19/2020	94.03%
3/20/2020	93.74%
3/23/2020	88.97%
3/24/2020	86.31%
3/25/2020	84.60%
3/30/2020	80.99%
4/27/2020	46.57%
5/4/2020	48.62%
6/1/2020	50.86%
9/21/2020	78.03%
1/4/2021	82%

Work from home order, essential travel only; masks required.
Service focused on priority
Lines 1, 2, 8, 10, 22 and CMAX.
Priority – operator & customer safety

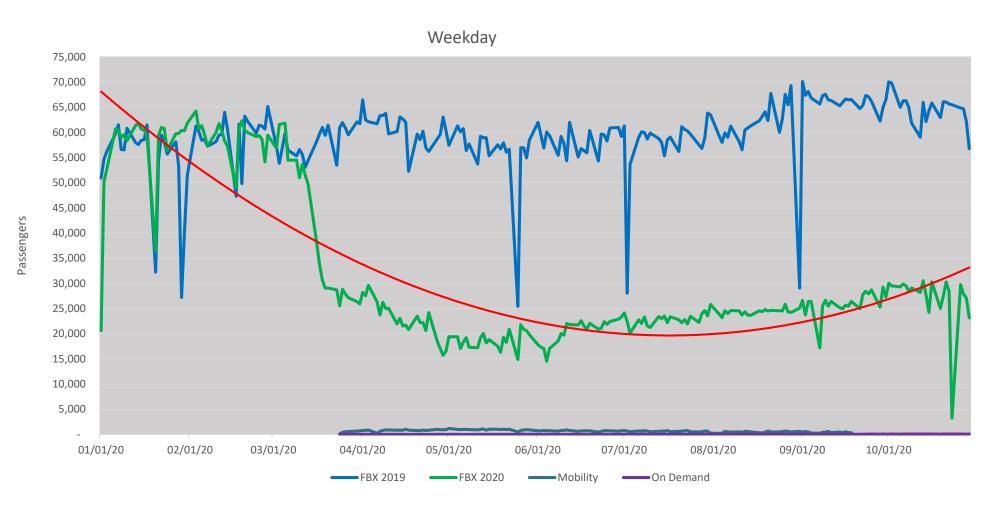
Focused service to heavily used lines; add 5a

Most lines return, bus-on-demand NE; frequency added

Express lines reinstated

COTA Ridership





COTA – COVID Lessons Learned

Sufficient service to reduce pass-ups requires additional resources (dynamic routing).

Early morning service requires more resources now than pre-COVID to prevent overcrowding

Restoring late-evening and early-morning service is critical to our riders.

Operator availability is a driving factor in amount of service provided under emergency conditions.

COTA needs to understand how to value pass-ups vs other service enhancements (reinstituting lines, earlier/later service)



⁴COTA

COTA Plus

COTA//Plus



Zone 1 – Grove City (expansion) – Oct 1

Zone 2 – Westerville – Aug 24

Zone 3 – South of Broad, Children's Hospital – November 23

Zone 4 – Goal: 2021

- **Funding – Operations & Capital:** OTP2 grant application and MORPC Attributable Funds application for 2021/2022; shared operational costs with municipalities/corporate sponsors

- Coordinated efforts with Mainstream On-Demand and Bus-on-Demand efforts

COTA Plus: Southside

• Population: 47,656

• Jobs: 25,218

• Age 65+: 6,755 (14%) Age Under 18: 10,250 (22%)

Zero car HH: 2,372 (12.5%)

Demographics: 46% Black 44% White

Franklin County's total population 22% Black and 67% White

- Prior to the pandemic, 41% South Side residents with fulltime, full-year employment (Franklin County: 66%)
- The majority of South Side residents with jobs tend to be hourly in nature and have unpredictable work schedules
- 1 in 5 individuals have little to no confidence that they would be able to pay for next month's rent or mortgage





Healthy Neighborhoods Healthy Families Realty Collaborative renovated these South Side of Columbus homes. The group intends to place enough housing in the neighborhood into nonprofit ownership to resist displacement. Photo courtesy of Sue Wolfe.

COTA Plus: Why launch?

- Southside disproportionally low-income, community of color
- Significant side walk gaps
- Workforce access to Rickenbacker & nearby employers
- Access to Nationwide Children's Hospital & childcare
- Greater potential for high usage with established COTA riders or familiar with COTA

Community Meetings:

- Aug. 18th Southside Thrive meeting, 40 + attendees
 Aug. 20th REEB Ave Partners meeting, 12 attendees
- Sept. 15th Lutheran Social Services, 25 attendees
- Sept. 23th CD4P & Reeb Ave, 30 attendees
- Sept. 25th Men 4 Movement, 6 attendees
- Oct. 7th Parson Ave Merchants Associations, 8 attendees






COTA Plus: Service Attributes

4COTA

- Trained customer service representatives available to assist residents establish an account and request a ride
- On demand access, no need to pre-schedule
- Guaranteed response/service within 15 minutes
- Focus on safety and rider satisfaction
- Affordable

Improved Access to:

- Jobs
- Healthcare
- School/Internships
- Quality of life activities



COTA Plus: Service Attributes



Affordable Fare Structure:

Base Fare (one way trip) \$3.00/ride 1 Day Pass \$6.00/day

5 Day Pass **\$20.00**/week

Connections to/from bus stop No Fare

C-pass No Fare

Students No Fare

Discounts available for seniors (65+), riders with disabilities, Medicare card holders, and other qualified riders to just \$2.00/ride and similar reductions for the period passes



Southside Zone

- Hours of operations: Monday-Sunday 5am-8pm
 - First zone to offer weekend service
 - First urban launch
- Fares are free due to the COVID-19
 - We will return to fares by 2021
- Zone outline
 - The zone was adjusted based on community input
 - Most notable: community members wanted access to food, recreation, and entertainment

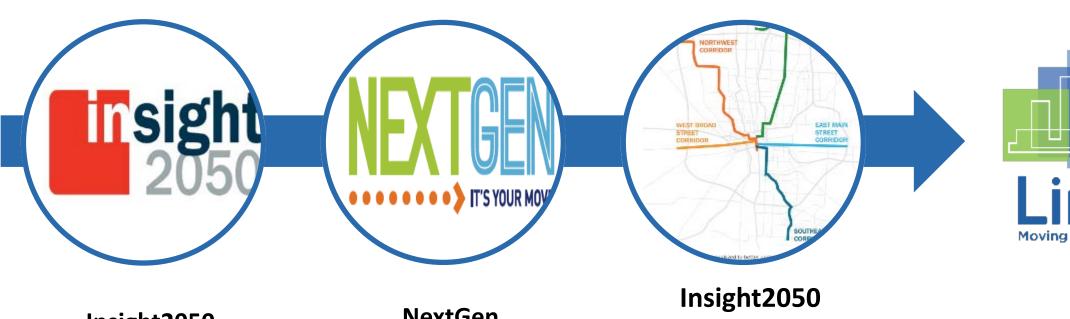


COTA

LinkUS Mobility Corridors Initiative



Foundational Planning



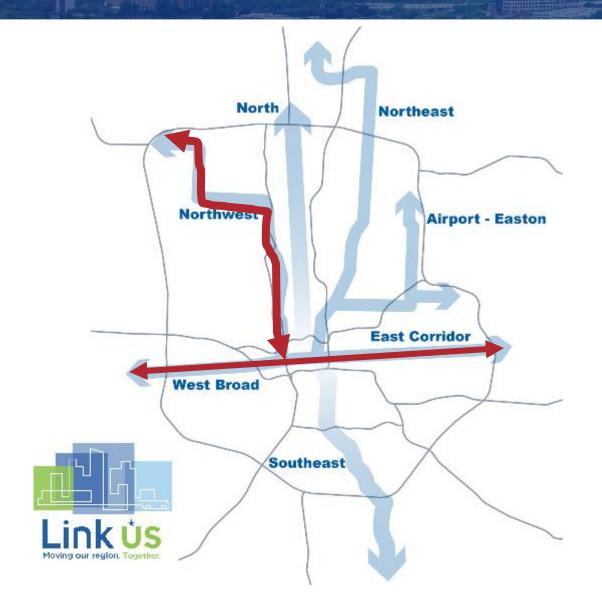


Insight2050 (2014)

NextGen *(2017)*

Insight2050 Corridor Concepts (2019)

LinkUS is a comprehensive mobility corridors initiative for Central Ohio



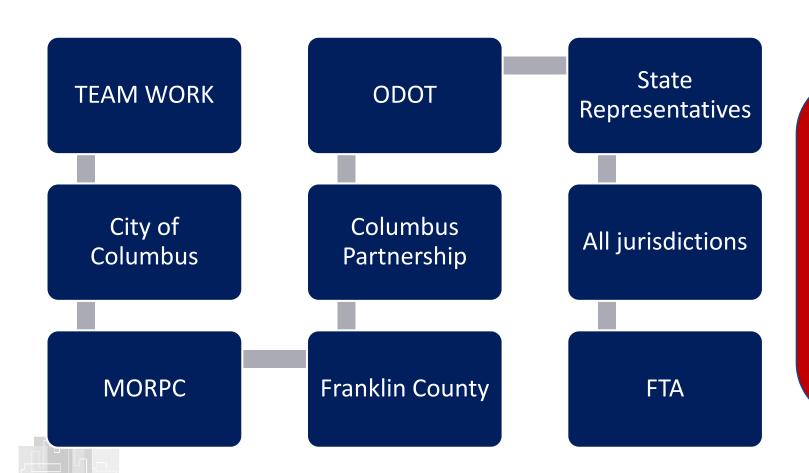
LinkUS seeks to provide a complete mobility system along key regional corridors, including high capacity and advanced rapid transit, new transportation technology solutions, bicycle and pedestrian improvements, and new housing and job opportunities.

Principal sponsors:





Mobility corridors – Collaboration:



Aligned Efforts:

- Zoning Code Update
- Affordable Housing Strategy
- Sustainable Columbus
- Economic Development Policies
- Annexation and Utility Policies

LinkUS will focus on advanced rapid transit

... And multimodal infrastructure

Key Features of Premium **Transit**





Control

Off-Board Fare Collection







Modern Vehicle Designs







Frequency & Capacity

Enhanced Stations





Dedicated Right-of-Way







The Bigger Picture

LinkUS is about:

- Creating Great Places
- Increasing equitable access to opportunity
- Accommodating future growth in productive ways
- Improving Economic Vibrancy
- Shaping the future and reimagining the region for shared prosperity





Follow Us







